

#221101 January 2021

Commissioned by Citrix Systems, Inc.

Citrix ADC CPX

Performance vs. Envoy Proxy

EXECUTIVE SUMMARY

Application Delivery Controllers (ADCs) are the invisible workhorses of distributed computing. Containerized, microservices-based applications can place high demands on ADCs and ADC performance is an essential element of application efficiency.

Citrix ADC CPX (formerly NetScaler) is designed to enhance end-user experience by providing high performance traffic management coupled with low latency in containerized microservices-based environments.

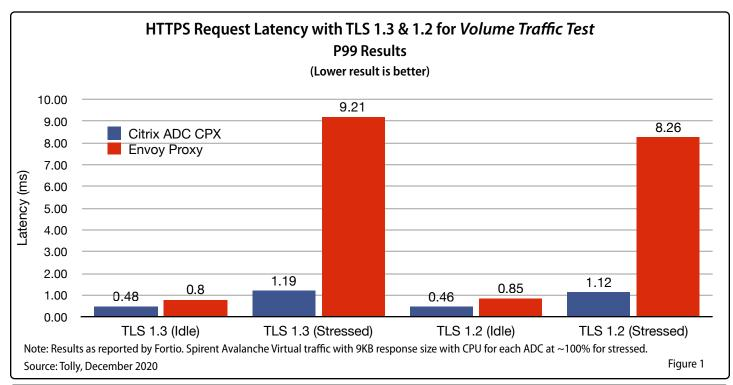
Citrix Systems commissioned Tolly to benchmark the performance of the Citrix ADC CPX solution and compare that with the open source Envoy Proxy. Tests were run in an Amazon Web Services (AWS) environment. Tests focused on measuring latency as an indicator of responsiveness, volume data and transaction rate, and, ultimately, end-user experience. Tests measured P99 latency which measures the latency of the worst 1% of the flows. P99 latency, being the most strenuous test, is the gold standard for latency testing.

The Citrix ADC CPX outperformed the Envoy Proxy in all test scenarios having lower (better) latency and higher data throughput and transaction rates.

THE BOTTOM LINE

Citrix ADC CPX delivers:

- **1** Only 13% of the latency under stress of Envoy Proxy in data throughput tests using both TLS 1.3 and TLS 1.2 encryption
- **2** Up to 2.3X data throughput of Envoy Proxy in tests using both TLS 1.3 and TLS 1.2 encryption
- **3** Up to 3.2X transaction rate of Envoy Proxy in tests using both TLS 1.3 and TLS 1.2 encryption



Key Takeaways

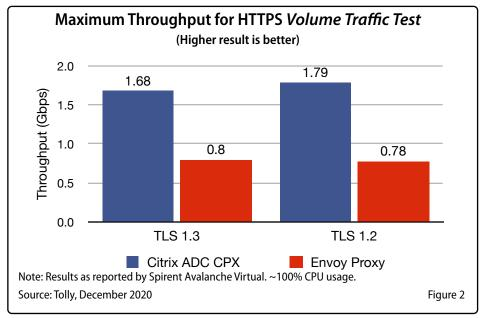
Tolly.

Tests were conducted separately using both TLS 1.3 and TLS 1.2. Systems were benchmarked in "idle" (low traffic) and "stressed" (high traffic) states where CPU use reached 100%.

There are 24 result bars in this report. While the reader is encouraged to review each and every test, the results are consistent throughout. The Citrix ADC CPX delivers better results than the Envoy Proxy in every test.

Citrix ADC CPX latency is better (lower) in every scenario. Lower latency means reduced wait time for distributed applications and, ultimately, end users.

Citrix ADC CPX outperforms Envoy proxy for throughput and transaction rate tests.

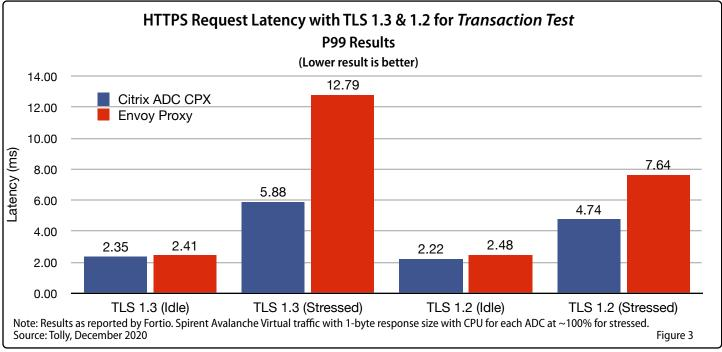


Volume Traffic Test

This test measured the latency of the two solutions in an HTTPS volume throughput scenario. Additionally, the maximum throughput was measured. See Figures 1 and 2.

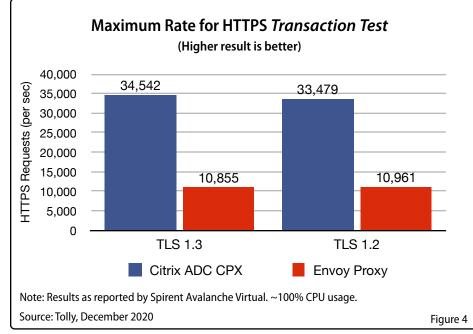
In the volume traffic test, Envoy Proxy latency was 7.7X longer (worse) than Citrix ADC CPX for TLS 1.3 tests and 7.4X longer than Citrix for TLS 1.2 tests under stressed (loaded) conditions.

In terms of data throughput, Citrix ADC CPX delivered 2.1X the throughput of Envoy Proxy in the TLS 1.3 test and Citrix ADC CPX



Tolly.com





throughput was 2.3X that of Envoy Proxy in the TLS 1.2 test.

Transaction Test

This test measured the latency of the two solutions in an HTTPS transaction (small data response) scenario. Additionally, the maximum transaction rate was measured. See Figures 3 and 4.

Envoy Proxy latency was 2.2X longer (worse) than Citrix ADC CPX for TLS 1.3 tests and 1.6X longer than Citrix for TLS 1.2 tests under load.

In terms of transaction rate, Citrix ADC CPX delivered 3.2X the rate of Envoy Proxy in the TLS 1.3 test and Citrix ADC CPX transaction rate was 3X that of Envoy Proxy in the TLS 1.2 test.

Test Setup & Methodology

The focus of the test was to benchmark the performance of containerized application delivery controllers. Benchmarking focused on measuring session latency (delay) in traffic environments designed to model real-world conditions. See Tables 1-4 for details.

Containerized ADCs from Citrix Systems and Envoy Proxy were tested in the Amazon Web Services (AWS) US cloud environment in early December 2020. Tests were run on c5n.xlarge instances. One core was allocated to the ADC (proxy).

ADC Configuration

Since almost all web traffic is now encrypted, all tests were run using encrypted sessions (detailed below).



P99 Latency

Latency (delay) through the ADC is the primary metric that was used in the test. While some tests report average latency, all latency results in this test are P99 latency. P99 latency is a more stringent measurement that represents the latency of the worst 1% of all flows.

Latency was measured twice in each test scenario, when the ADC was "idle" when processing a light traffic load of 100 requests per second and again under "stressed" conditions when the ADC was handling a heavy traffic load, i.e., CPU use at or near 100%.

Traffic Profiles: Data Throughput & Transaction Tests

It is customary to test both the volumetric (data) throughput and number of HTTPS transactions of ADCs. This allows users to understand the range of performance for a solution. For these tests, the goal was to benchmark the systems at maximum capacity, i.e, at or near 100% CPU usage.



Data Throughput Test

The data throughput test uses a larger response size and, therefore, generates fewer transactions per second than the smaller response size used in the transaction test. For this test, a 9KB response size was used. Load was increased until the CPU reached 100%. The traffic profile was 100% "GET" requests.

For the "idle" measurement traffic was set to 100 requests (transactions) per second. The

		Test D	Details	
Solutions (Jnder T	est		
Vendor	ADC		Version	
Citrix Systems	Citrix ADC CPX		13.0-70.7	
Open Source	Envoy Proxy		1.14.2	
				Table
Operating I	Environ	ment		
Component	Name		Version	
Operating System	CentOS Linux		7.7 Linux, build 3.10.0-1062.12.1.el7.x86_64	
Container Platform	Docker		1.13.1, build 64e9980/1.13.1	
Fest Variab	69			Table
ADC Configuration		Encryption Protocol - Transport Layer Security (TLS)		
ADC Only		v1.2 TLS_ECDHE_RSA_WITH_AE S_256_GCM_SHA384		v1.3
		:		Table 3
Test Tools				
Vendor		Solution		Function
Spirent Comm.		Avalanche Virt	tual	Traffic generator
Fortio (Open Source)		Fortio		Measure latency
		:		Table

Source: Tolly, December 2020

© 2021 Tolly Enterprises, LLC

"stressed" measurement was taken after the traffic had ramped up to the target rate. Tests ran for at least seven minutes.

Transaction Test

The transaction test uses a smaller response size and, therefore, generates more transactions per second than the larger response used in the throughput test.

For this test, a GET request generated 1 byte HTTPS response. Load was increased until the CPU reached 100%. The traffic profile was 100% "GET" requests.

For the "idle" measurement traffic was set to 100 requests (transactions) per second. The "stressed" measurement was taken after the traffic had ramped up to the target rate. Tests ran for at least seven minutes.

Encryption: Transport Layer Security 1.2 & 1.3

Inter-microservices communications is increasingly encrypted for security purposes. Thus, it is important to benchmark the performance with encrypted (i.e., HTTPS) traffic in order to get an accurate reading on how an ADC/Proxy will perform in the real-world. Thus, all the benchmarking performed used traffic encrypted using TLS (which is the follow-on to SSL).

Today, traffic will consist of sessions using the older TLS 1.2 protocol along with a growing number of sessions using the current TLS 1.3 protocol (which will ultimately replace TLS 1.2). Thus, separate tests were run with each to benchmark encryption protocol specific performance.



Test Procedure

Spirent Avalanche Virtual was used to generate all traffic for the transaction/data throughput tests. Avalanche Virtual was resident in the same datacenter as the ADCs under test and simulates both the client and server sides of the connections.

Fortio was used to measure P99 latency and ran in tandem with Avalanche Virtual.

For the idle measurement, Avalanche Virtual generated 100 requests per second for several minutes. During this time, Fortio was also run and reported P99 latency.

For the stressed measurement, Avalanche Virtual was used, first, to generate a load level that would bring the two vendors SUTs to equivalent load levels. Engineers would then reduce the load by approximately 5%. This was done to be sure that Fortio could run and still stay within the maximum levels established for the test. Fortio was run and reported P99 latency.

Test Systems Summary						
Vendor	Product	Web				
Fortio	Fortio	https://fortio.org				
Spirent Comm.	Avalanche Virtual	https://www.spirent.com				



About Tolly

The Tolly Group companies have been delivering world-class IT services for more than 30 years. Tolly is a leading global provider of third-party validation services for vendors of IT products, components and services.

You can reach the company by E-mail at <u>sales@tolly.com</u>, or by telephone at +1 561.391.5610.

Visit Tolly on the Internet at: http://www.tolly.com

Terms of Usage

This document is provided, free-of-charge, to help you understand whether a given product, technology or service merits additional investigation for your particular needs. Any decision to purchase a product must be based on your own assessment of suitability based on your needs. The document should never be used as a substitute for advice from a qualified IT or business professional. This evaluation was focused on illustrating specific features and/or performance of the product(s) and was conducted under controlled, laboratory conditions. Certain tests may have been tailored to reflect performance under ideal conditions; performance may vary under real-world conditions. Users should run tests based on their own real-world scenarios to validate performance for their own networks.

Reasonable efforts were made to ensure the accuracy of the data contained herein but errors and/or oversights can occur. The test/ audit documented herein may also rely on various test tools the accuracy of which is beyond our control. Furthermore, the document relies on certain representations by the sponsor that are beyond our control to verify. Among these is that the software/ hardware tested is production or production track and is, or will be, available in equivalent or better form to commercial customers. Accordingly, this document is provided "as is," and Tolly Enterprises, LLC (Tolly) gives no warranty, representation or undertaking, whether express or implied, and accepts no legal responsibility, whether direct or indirect, for the accuracy, completeness, usefulness or suitability of any information contained herein. By reviewing this document, you agree that your use of any information contained herein is at your own risk, and you accept all risks and responsibility for losses, damages, costs and other consequences resulting directly or indirectly from any information or material available on it. Tolly is not responsible for, and you agree to hold Tolly and its related affiliates harmless from any loss, harm, injury or damage resulting from or arising out of your use of or reliance on any of the information provided herein.

Tolly makes no claim as to whether any product or company described herein is suitable for investment. You should obtain your own independent professional advice, whether legal, accounting or otherwise, before proceeding with any investment or project related to any information, products or companies described herein. When foreign translations exist, the English document is considered authoritative. To assure accuracy, only use documents downloaded directly from Tolly.com. No part of any document may be reproduced, in whole or in part, without the specific written permission of Tolly. All trademarks used in the document are owned by their respective owners. You agree not to use any trademark in or as the whole or part of your own trademarks in connection with any activities, products or services which are not ours, or in a manner which may be confusing, misleading or deceptive or in a manner that disparages us or our information, projects or developments.

dj-m-wt-2021-01-04-VerK